



DESCRIPTION

The linearity of the cylinder leads to a path of material exploration of light. The tubular white or smoke grey Murano blown glass diffuser becomes a characteristic element of Root One Wall. The linear dark burnished brass structure supports a single, solid and luminous shape that diffuses a warm and evocative light. Root is also available in a suspension version as well as an additional wall version.

PRODUCTS DETAILS

FUNCTION WALL LOCATION INTERIOR LIGHT EMISSION DIFFUSED LIGHT

LIGHT SOURCE $1X4WCOBLED350 Im 2700 ^{\circ} KCR180$

RATED VOLTAGE 110 - 120 V / 220 - 240 V

FREQUENCY 50-60Hz

SUPPLY TERMINAL BLOCK

DALI or TRIAC remote dimming kit available upon request

CERTIFICATION









MATERIALS

STRUCTURE

M12 DARK BURNISHED BRASS

GLASS

W WHITE

PACKAGE

QTY 1×BOX **DIMENSIONS**

 $60 \times 35 \times H29 \text{ cm} (23"6 \times 13"8 \times 11"4)$

NET WEIGHT

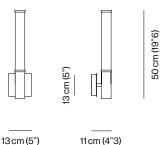
2kg

GROSS WEIGHT

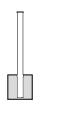
3kg

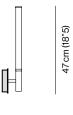
TOTAL VOL. $0,06 \, m^3$

DIMENSIONS









13 cm (5")

10 cm (3"9)

