

White Porcelain Series - Ceiling & Wall - T1, 2017





Bulb specifications 240V S14s opal LED tube Radium Raledina 9W / 500mm ø29mm 450lm / 2700K

Product specifications

Input voltage: 120V / 240V Maximum wattage: 9W

Dimmable: yes

Mounting options: Surface ceiling or wall mount

Product weight: ~1kg

IPCode IP20 or IP65 upon request

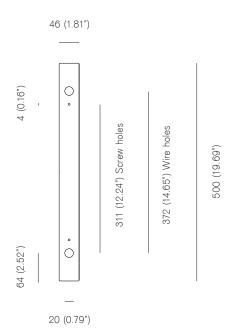
Cleaning Instructions

Before cleaning, lighting fixtures must be turned off and unplugged from mains electricity. Whilst cleaning them please be extremely careful.

Porcelain body: Use a lightly damp soft dust cloth and gently go over marks until clean. Dry it afterwards with a soft dust cloth. Make sure the product is completely dry before switching the electricity on.

Glass tube: Remove the bulb from the product. Using a lightly damp cloth, clean only the outside of the sphere and dry it with a dry soft dust cloth. Only put the glass bulb back on the product once it is fully dry.

Backplate




Whilst every effort is made to ensure accurate representation of product colours, finishes and dimensions, Michael Anastassiades Ltd reserves the right to alter these details without notice, in compliance with its own production needs, technological changes or in response to the current market needs. Colour swatches are for reference only; Michael Anastassiades Ltd cannot guarantee exact colour match for any product finishes.

All designs are protected under copyright law. Michael Anastassiades holds the exclusive manufacturing and distribution rights worldwide. Copying will be prosecuted.

All light fixtures in this catalogue have CE marking compliance.

White Porcelain Series - Ceiling & Wall - T2, 2017





Bulb specifications 240V S14s opal LED tube Radium Raledina 16,5W / 1000mm ø29mm 1000lm / 2700K

Product specifications

Input voltage: 120V / 240V Maximum wattage: 16,5W

Dimmable: yes

Mounting options: Surface ceiling or wall

Product weight: ~3kg

IPCode IP20 or IP65 upon request


Cleaning Instructions

Before cleaning, lighting fixtures must be turned off and unplugged from mains electricity. Whilst cleaning them please be extremely careful.

Porcelain body: Use a lightly damp soft dust cloth and gently go over marks until clean. Dry it afterwards with a soft dust cloth. Make sure the product is completely dry before switching the electricity on.

Glass tube: Remove the bulb from the product. Using a lightly damp cloth, clean only the outside of the sphere and dry it with a dry soft dust cloth. Only put the glass bulb back on the product once it is fully dry.

Backplate



Dimensions may vary due to handmade nature of product. Mounting screws not included.


M4 countersunk screw recommended, handscrew into backplate to surface.


Whilst every effort is made to ensure accurate representation of product colours, finishes and dimensions, Michael Anastassiades Ltd reserves the right to alter these details without notice, in compliance with its own production needs, technological changes or in response to the current market needs. Colour swatches are for reference only; Michael Anastassiades Ltd cannot guarantee exact colour match for any product finishes.

All designs are protected under copyright law. Michael Anastassiades holds the exclusive manufacturing and distribution rights worldwide. Copying will be prosecuted.

All light fixtures in this catalogue have CE marking compliance.

White Porcelain Series - Ceiling & Wall - TS1, 2017





Bulb specifications 240V S14s opal LED tube Radium Raledina 9W / 500mm ø29mm 450lm / 2700K

Product specifications

Input voltage: 120V / 240V Maximum wattage: 9W

Dimmable: yes

Mounting options: Surface ceiling or wall mount

Product weight: ~1kg

IPCode IP20 or IP65 upon request

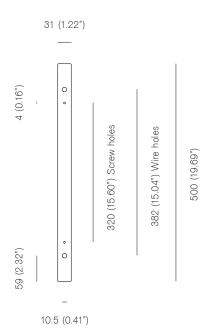
Cleaning Instructions

Before cleaning, lighting fixtures must be turned off and unplugged from mains electricity. Whilst cleaning them please be extremely careful.

Porcelain body: Use a lightly damp soft dust cloth and gently go over marks until clean. Dry it afterwards with a soft dust cloth. Make sure the product is completely dry before switching the electricity on.

Glass tube: Remove the bulb from the product. Using a lightly damp cloth, clean only the outside of the sphere and dry it with a dry soft dust cloth. Only put the glass bulb back on the product once it is fully dry.

Backplate




Whilst every effort is made to ensure accurate representation of product colours, finishes and dimensions, Michael Anastassiades Ltd reserves the right to alter these details without notice, in compliance with its own production needs, technological changes or in response to the current market needs. Colour swatches are for reference only; Michael Anastassiades Ltd cannot guarantee exact colour match for any product finishes.

All designs are protected under copyright law. Michael Anastassiades holds the exclusive manufacturing and distribution rights worldwide. Copying will be prosecuted.

All light fixtures in this catalogue have CE marking compliance.

White Porcelain Series - Ceiling & Wall - TS2, 2017





Bulb specifications 240V S14s opal LED tube Radium Raledina 16,5W / 1000mm ø29mm 1000lm / 2700K

Product specifications

Input voltage: 120V / 240V Maximum wattage: 16,5W

Dimmable: yes

Mounting options: Surface ceiling or wall

Product weight: ~3kg

IPCode IP20 or IP65 upon request


Cleaning Instructions

Before cleaning, lighting fixtures must be turned off and unplugged from mains electricity. Whilst cleaning them please be extremely careful

Porcelain body: Use a lightly damp soft dust cloth and gently go over marks until clean. Dry it afterwards with a soft dust cloth. Make sure the product is completely dry before switching the electricity on.

Glass tube: Remove the bulb from the product. Using a lightly damp cloth, clean only the outside of the sphere and dry it with a dry soft dust cloth. Only put the glass bulb back on the product once it is fully dry.

Backplate



Dimensions may vary due to handmade nature of product. Mounting screws not included.

M4 countersunk screw recommended, handscrew into backplate to surface.

Whilst every effort is made to ensure accurate representation of product colours, finishes and dimensions, Michael Anastassiades Ltd reserves the right to alter these details without notice, in compliance with its own production needs, technological changes or in response to the current market needs. Colour swatches are for reference only; Michael Anastassiades Ltd cannot guarantee exact colour match for any product finishes.

All designs are protected under copyright law. Michael Anastassiades holds the exclusive manufacturing and distribution rights worldwide. Copying will be prosecuted.

All light fixtures in this catalogue have CE marking compliance.