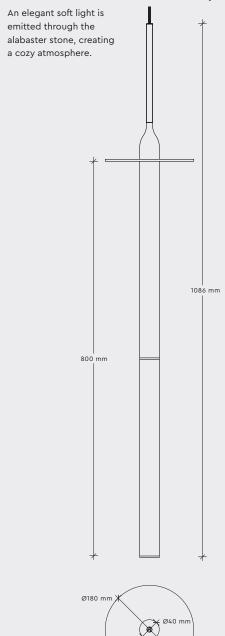


BELL P Alabast 800 Skirt

The BELL P Alabst 800 Skirt pendant is part of the BELL Collection. A collection that includes a broad range of special designed products.

The BELL P Alabast 800 Skirt consists of an aluminium or brass head with an alabaster body.



BELL P ALABAST 800 SKIRT

DATA

Collection BELL

Product Bell P Alabast 800 Skirt
Article no. 1A15.6039.xx05.01

SPECIFICATIONS

Weight 1,9 - 2,7 kg

Material Aluminium and Alabaster

Supply 15W | 24Vdc

IP protection grade IP20

CCT 2700K (nature stone – variantion will occur!)

Lumen 250 - 400 lm

Driver Remote (not included)

Dimmable yes- depending on remote driver

Energy Classifications

Insulation class Class III







ADDITIONAL REQUIREMENTS

Driver (remote) review CONFIGURATION >

This product shall always be powered by SELV LED driver, output voltage of this driver in open circuit must not exceed 60V. Do NOT cover the LED driver

OPTIONAL ACCESSORIES

1A00.0500.XX - Storm Small Output 1A01.0500.XX - Storm Medium Output

Canopy (driver included) 1A13.6543.xx05 - Canopy C120 24Vdc PC

NOTE

The light source of this light fixture is not replaceable; when the light source reaches its end of life the whole light fixture must be replaced – return to manufacturer.

If the external flexible cable is damaged, it MUST be replaced by a special cable exclusively available from the manufacture.

Weathered Brass and Brass Waxed finishes come with a black textile cable. The remaining finishes come with a grey textile cable.



The crossed-out wheeled bin symbol indicates that the item should be disposed of separately from household waste. The item should be handed in for recycling in accordance with local environmental regulations for waste disposal. By separating a marked item from household waste, you will help reduce the volume of waste sent to incinerators or land-fill and minimize any potential negative impact on human health and the environment.





BELL P ALABAST 800 SKIRT

COLOUR CODES

XX - CODES alu/brass



01 - White Grey Textile cable



92 - Black Pearl Grey Textile cable



08 - Mouse Grey Grey Textile cable



38 - Brass Waxed Black Textile cable



37 - Weathered Brass Black Textile cable



IMPORTANT INFORMATION

Installation and mounting must be performed by a certified electrician only, and instructions must be followed.

Always make sure the main power is off during installation. Pay attention to the fixture remarks, and always make sure to use the correct voltage.

CLEANING AND MAINTENANCE:

Use a soft moist cloth for cleaning. No further maintenance is required.

WARRANTY:

If the product is defect, please contact your supplier immediately. Please note that warranty will not apply in case of wrongful use or if unskilled personnel attempts to repair.

COMPONENTS

• BELL P Alabast 800 Skirt



BELL P ALABAST 800 SKIRT

ASSEMBLY INSTRUCTION

STEP 1

Connect the cables

Please refer to Storm Output assembly instructions or other outlet

Make sure to obtain cable strain relief, check power outlet for instructions.

WARNING!

Fixture is low voltage.

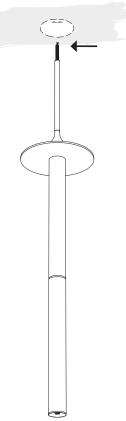
Follow the label instructions (+/-) for connection to power supply

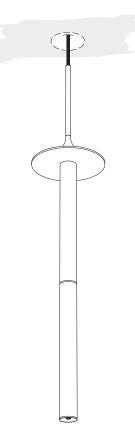


PLEASE NOTE:

Wire colour can variate.

- + (plus) Brown/Red/White
- (minus) Blue/Black







IMPORTANT INFORMATION

Disasssembly must be performed by a certified electrician only, and instructions must be followed.

WARRANTY:

If the product is defect, please contact your supplier immediately. Please note that warranty will not apply in case of wrongful use or if unskilled personnel attempts to repair.

BELL P ALABAST 800 SKIRT

DISASSEMBLY INSTRUCTION

STEP 1

Disconnect the cables

Please refer to Storm Output assembly instructions or other outlet

